# OMRON

# Model FLV- DF

### **Diffuser Board**

## **INSTRUCTION SHEET**

#### Thank you for selecting OMRON product. This sheet primarily describes precautions required in installing and operating the product. Before operating the product, read the sheet thoroughly

to acquire sufficient knowledge of the product. For your convenience, keep the sheet at your disposal.

ACEABILITE nporter in EU: Omron Europe B.V. Wegalaan 67-69 2132 JD Hoofddorp The Netherlands TRACEABILITY INFORMATION:

nufacturer Omron Corporation, Shiokoji Horikawa, Shimogyo-ku, Kyoto 600-8530 JAPAN

The following notice applies only to products that carry the CE mark: Notice: This is a class A product. In residential areas it may cause radio interference, in which case the user may be required to take adequate measures to reduce interference.

2280280-6E © OMRON Corporation 2013 All Rights Reserved. (2)

#### **PRECAUTIONS FOR SAFE USE**

Please observe the following precautions for safe use of the products. 1.Mounting

- Please be securely tightening the screw. Tightening torque: M1.4:0.07N m
- 2.Others 2. Others Do not attempt to disassemble, deform by pressure, incinerate, repair, or modify this product. •When disposing of the product, treat as industrial waste.
- •If you notice an abnormal condition, immediately stop using the product, turn off the power, and consult your dealer.

### PRECAUTIONS FOR CORRECT USE

Observe the following to prevent failure, malfunctioning, and adverse effects on performance and the device. 1.Installation site

- Do not install in the following locations •Locations where the ambient temperature exceeds the rated temperature
- range. Locations subject to sudden temperature changes (where condensation will
- form). •Locations where the relative humidity is below or above 35 to 85% RH.
- ·Locations where there are corrosive or flammable gases. ·Locations where there is dust, salt, or iron powder.

- Locations where there is dust, salt, or iron powder.
  Locations where the device will be subject to direct vibration or shock.
  Locations where there is strong scattered light (laser light, arc welding light, ultraviolet light, etc.)
  Locations exposed to direct sunlight or next to a heater.
  Locations where there is splashing or spraying of water, oil, or chemicals.
  Locations where there is a strong electrical or magnetic field.
- 2.Cleaning ·Do not use thinners, benzene, acetone, kerosene to clean the product.
- •Please wipe the contamination with a soft cloth included a small amount of alcohol.

alcout diffuser plate of UV Lighting. About diffuser plate of UV Lighting. There is a possibility that diffuser plate discolors by usage state, so it's recommended to exchange it periodically.

DR3220DF DR4415DF DR5030DF R6030DF DR6615DF DR7000DF DR7030DF DR7530DF DR9000DF DR9030DF DR9215DF Applicable Lighting FI V FI V FI V-FI V-FI V-IV-FI V-FI V FI V FI V FI V DR7530UV DR3220 DR4415 DR5030 DR6030UV DR6615 DR7000 DR7030 DR9000 DR9030 DR9215 Operating: 0 to +50°C, Storage: -15 to +60°C (with no icing or condensation) Ambient Temperature Operating and storage: 35% to 85% (with no condensation) Ambient Humidity Vibration Resistance (destructive) 10 to 150 Hz, (0.7mm double amplitude) 80 min. each in X, Y, and Z directions Shock Resistance (destructive) 150 m/s<sup>2</sup> 3 times each in 6 directions(up/down, left/right, forward/backward) Materials PMMA 
 Approx.25g
 Approx. Weight Accessories Instruction sheet (this sheet), Mounting frame Item FLV-DL5890DF FLV-DL7260DF FLV-DL12060DF FLV-DL15060DF Model Applicable Lighting FLV-DL5890 FLV-DL7260 FLV-DL12060 FLV-DL15060 Ambient Temperature Operating: 0 to  $+50^{\circ}$ C, Storage: -15 to  $+60^{\circ}$ C (with no icing or condensation) Operating and storage: 35% to 85% (with no condensation) Ambient Humidity Vibration Resistance (destructive) 10 to 150 Hz, (0.7mm double amplitude) 80 min. each in X, Y, and Z directions 150 m/s<sup>2</sup> 3 times each in 6 directions(up/down, left/right, forward/backward) Shock Resistance (destructive) Materials PMMA Weight Approx.20g Approx.35g Approx.30g Approx.30g Instruction sheet (this sheet), Instruction sheet (this sheet). Instruction sheet (this sheet) Instruction sheet (this sheet). Accessories Mounting frame Mounting screws Mounting screws Mounting screws  $(M14 \times 8)$ (M1.4 x 8) (M1.4 x 12) Item Model FLV-FLV. FLV-**FLV** FLV FLV FLV FLV FLV FI V BR21230DF BR6022DF BR6424DF BR8532DF BR11222DF BR11624DF BR14030DF BR15020DF BR21222DF BR38037DF Applicable Lighting FI V-FI V-FI V-FI V-FI V-FI V-FI V FI V-FI V-FI V-BR11222 BR11624UV BR14030 BR21230 BR6022 BR6424UV BR8532 BR15020 BR21222 BR38037 Operating: 0 to +50°C, Storage: -15 to +60°C (with no icing or condensation) Ambient Temperature Operating and storage: 35% to 85% (with no condensation) Ambient Humidity

10 to 150 Hz, (0.7mm double amplitude) 80 min. each in X, Y, and Z directions

Shock Resistance (destructive) 150 m/s² 3 times each in 6 directions(up/down, left/right, forward/backward) PMMA 
 Approx.10g
 Approx.10g
 Approx.10g
 Approx.10g
 Approx.10g
 Approx.10g
 Approx.10g
 Approx.10g
 Approx.20g
 Approx.40g Approx.40g Accessories Instruction sheet (this sheet), Mounting screws(M1.4 x 4) Instruction sheet (this sheet), Mounting screws(M1.4 x 8)

Mounting Diffusion Plate ●Mounting FLV-DR□DF and FLV-DL□DF

·Mounting frame mount type

Vibration Resistance (destructive)

Materials

Weight

Specifications

Mode

FLV-

FI V-

DR12030DF

DR12030

Instruction shee

(this sheet), Mounting scre (M1.4 x 8)

FLV-

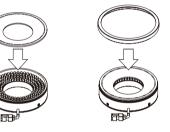
FI V-

BR48031DF

BR48031

Item

- Models : FLV-DR3200F, FLV-DR4415DF, FLV-DR5030DF, FLV-DR6030DF, FLV-DR6615DF, FLV-DR7000DF, FLV-DR7030DF, FLV-DR7530DF, FLV-DR9000DF, FLV-DR9030DF, FLV-DR9215DF, FLV-DL7260DF, FLV-DR6030DF, FLV-DR7530DF
  - 1.Mount a Diffusion Plate. 2.Mount a mounting frame.



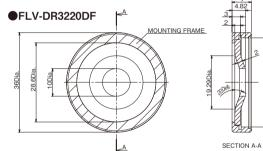
1 Mount a Diffusion Plate



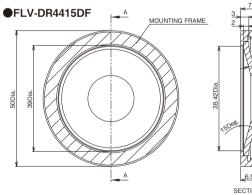
·2-point screw fixing type

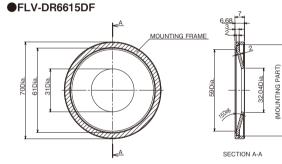
Tightening torque:0.07N·m

### Dimensions

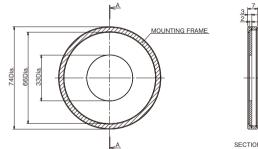


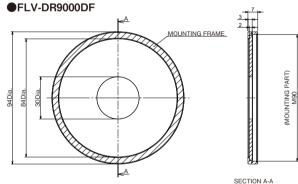
(Unit:mm)

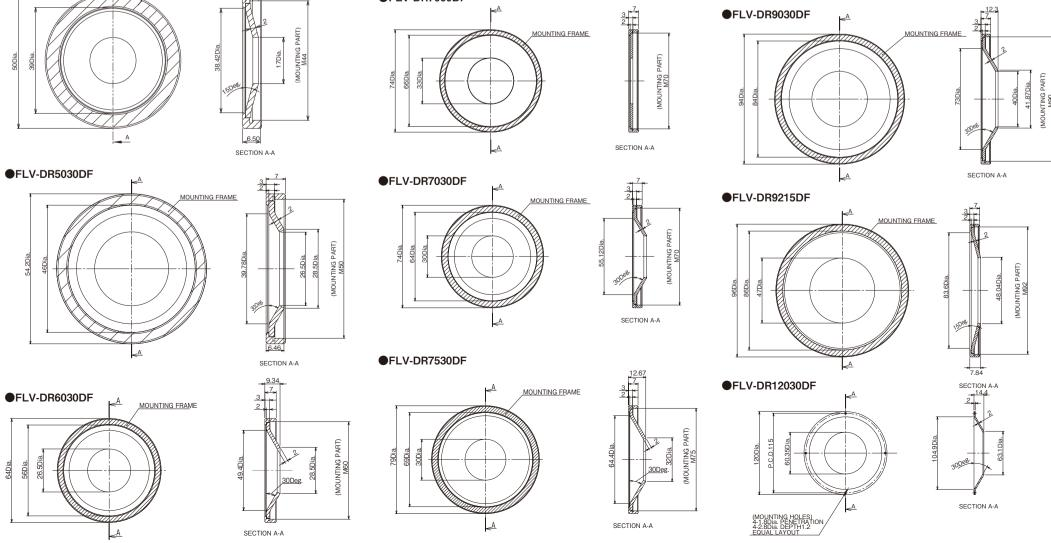












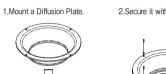
1.Insert the Diffusion Plate into the groove at the edge of the illumination. 4-point screw fixing type

Secure it with M1.4 screws. 4-point screw fixing type









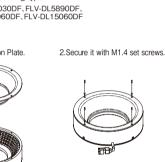
Tightening torque:0.07N·m





Mounting FLV-BR DF



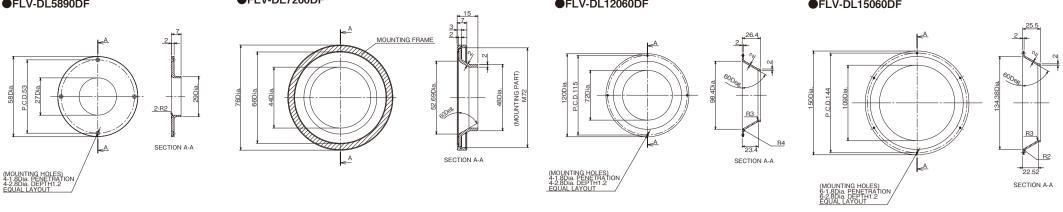


●FLV-DL5890DF

●FLV-DL7260DF

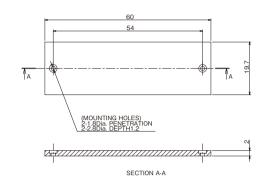


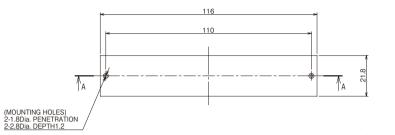
●FLV-DL15060DF



●FLV-BR6022DF

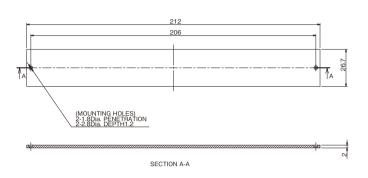




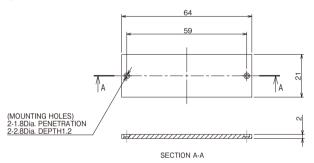


SECTION A-A

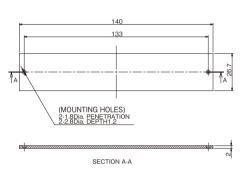
●FLV-BR21230DF




#### ●FLV-BR6424DF



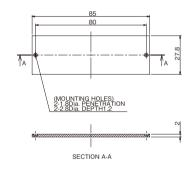
### ●FLV-BR14030DF




●FLV-BR38037DF



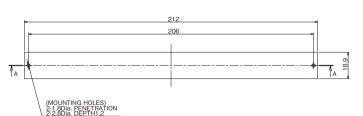
●FLV-BR8532DF



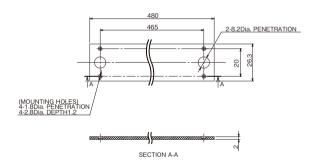
#### ●FLV-BR15020DF



#### ●FLV-BR21222DF



### ●FLV-BR48031DF



#### ●FLV-BR11222DF





#### Suitability for Use

Omron Companies shall not be responsible for conformity with any standards, codes or regulations which apply to the combination of the Product in the Buyer's application or use of the Product. At Buyer's request, Omron will provide applicable third party certification documents identifying ratings and limitations of use which apply to the Product. This information by itself is not sufficient for a complete determination of the suitability of the Product in combination with the end product, machine, system, or other application or use. Buyer shall be solely responsible for determining appropriateness of the particular Product with respect to Buyer's application, product or system. Buyer shall take application responsibility in all cases.

NEVER USE THE PRODUCT FOR AN APPLICATION INVOLVING NEVER USE THE PHODUCT FOR AN APPLICATION INVOLVING SERIOUS RISK TO LIFE OR PROPERTY WITHOUT ENSURING THAT THE SYSTEM AS A WHOLE HAS BEEN DESIGNED TO ADDRESS THE RISKS, AND THAT THE OMRON PRODUCT(S) IS PROPERLY RATED AND INSTALLED FOR THE INTENDED USE WITHIN THE OVERALL EQUIPMENT OR SYSTEM. See also Product catalog for Warranty and Limitation of Liability.

# OMRON Corporation Industrial Automation Company Tokyo, JAPAN Contact: www.ia.omron.com

Regional Headquarters OMRON EUROPE B.V.

Sensor Business Unit Carl-Benz-Str. 4, D-71154 Nufringen, Germany Tel: (49) 7032-811-0/Fax: (49) 7032-811-199

OMRON ELECTRONICS LLC
 2895 Greenspoint Parkway, Suite 200
 Hoffman Estates, IL 60169 U.S.A.
 Tel: (1) 847-843-7900/Fax: (1) 847-843-7787

Tel: (1) 847-843-7900/Fax. (1) yor. 5:10-11 ■ OMRON ASIA PACIFIC PTE. LTD. No. 438A Alexandra Road # 05-05/08 (Lobby 2), Alexandra Technopark, Singapore 119967 Tel: (65) 6835-3011/Fax: (65) 6835-2711

 Image: Image:

DS Oct, 2014